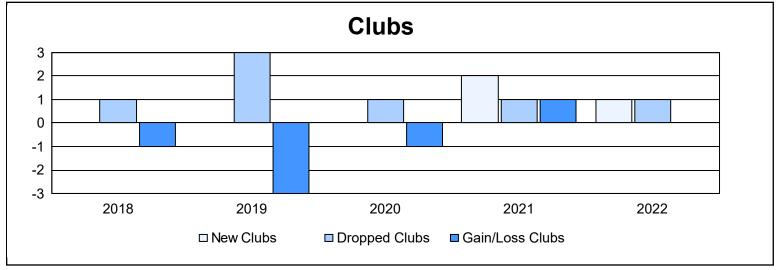
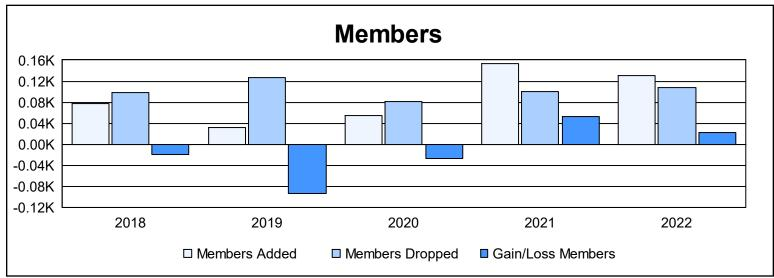
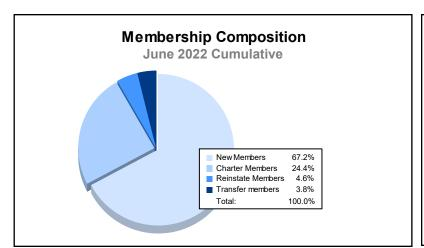
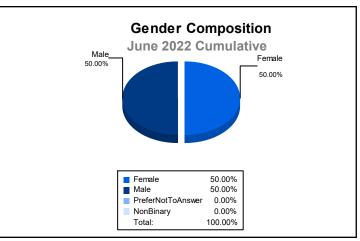
District O 4 As of June 2022 Cumulative

Year	New Clubs	Dropped Clubs	Gain/ Loss Clubs	New Members	Charter Members	Reinstate Members	Transfer Members	Total Member Added	Total Members Dropped	Gain/ Loss Members
2017-2018	0	1	-1	71	1	0	6	78	98	-20
2018-2019	0	3	-3	27	3	2	0	32	126	-94
2019-2020	0	1	-1	43	0	2	9	54	81	-27
2020-2021	2	1	1	105	46	0	2	153	100	53
2021-2022	1	1	0	88	32	6	5	131	108	23
Average	1	1	-1	67	16	2	4	90	103	-13









MBR0065 Page 2 of 2 9/12/2022 2:34:23PM